POWDER TOY STATISTICS 2019

A collection of Powder Toy statistics on saves, the forum, registrations, moderation, game development and the Minecraft server collected throughout the year 2019.



QUICK NAVIGATION

POWDER TOY SAVES

POWDER TOY FORUM

POWDER TOY MODERATION

POWDER TOY DEVELOPMENT



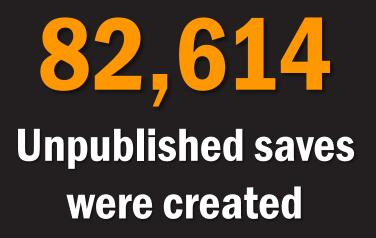
POWDER TOY REGISTRATIONS

POWDER TOY MC SERVER

POWDER TOY SAVES



45,275 **Published saves** were created



Making the averages per day







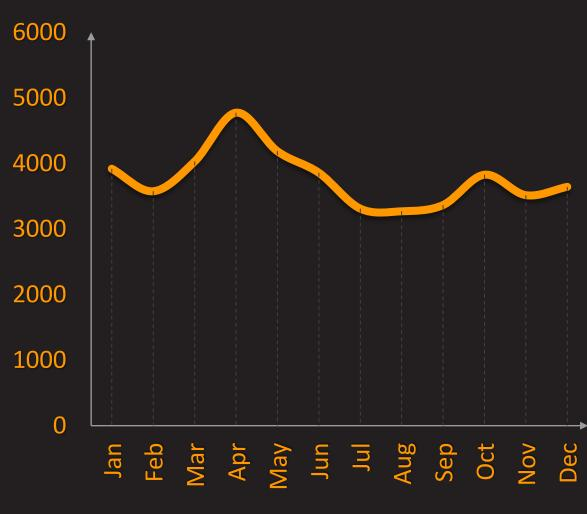
Save bumps were made



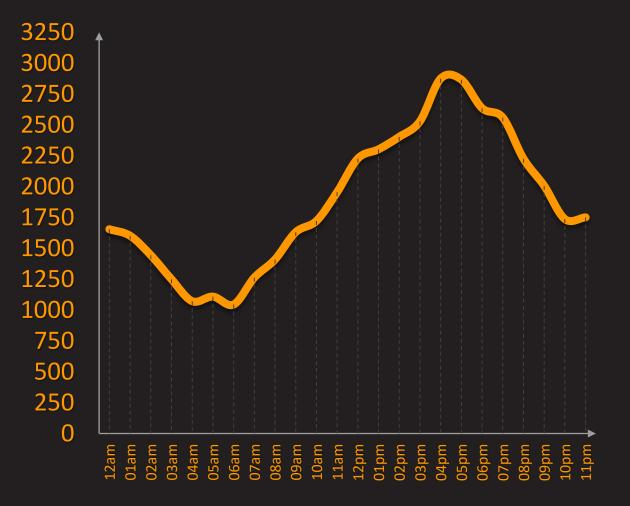
NUMBER OF SAVES ON A WEEKLY BASIS

9000 8000 7000 6000 5000 4000 3000 2000 1000 0 Mon Sun Sat Tue Wed Thu Fri

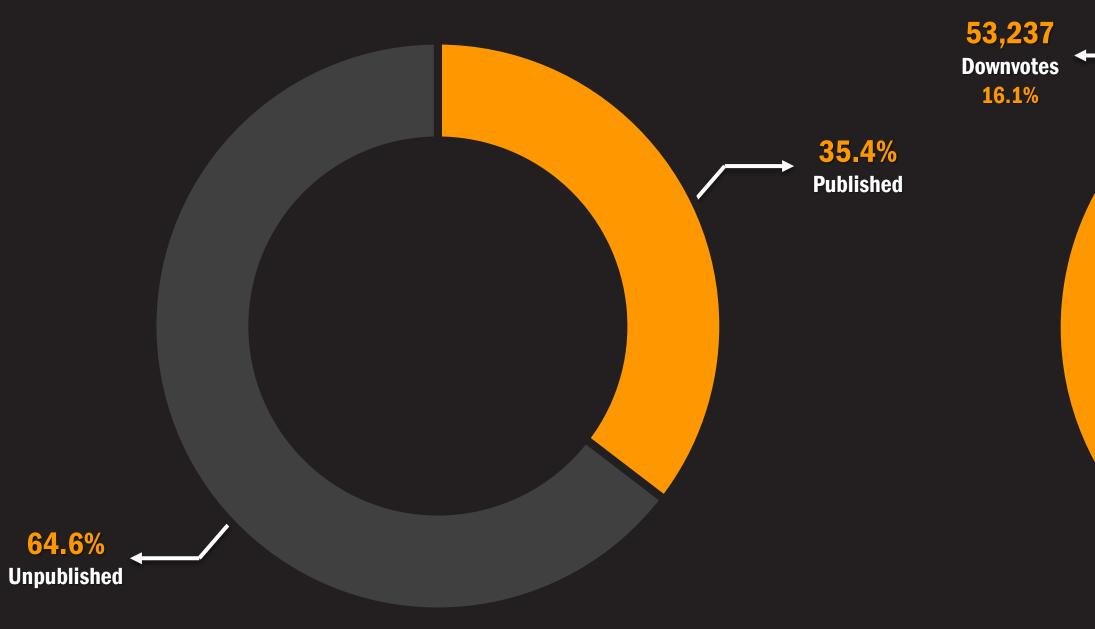
NUMBER OF SAVES ON A MONTHLY BASIS



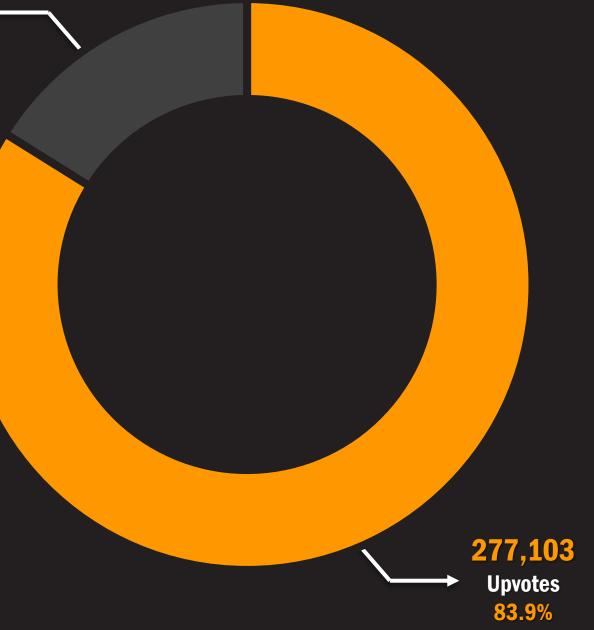
NUMBER OF SAVES ON AN HOURLY BASIS IN UTC+0



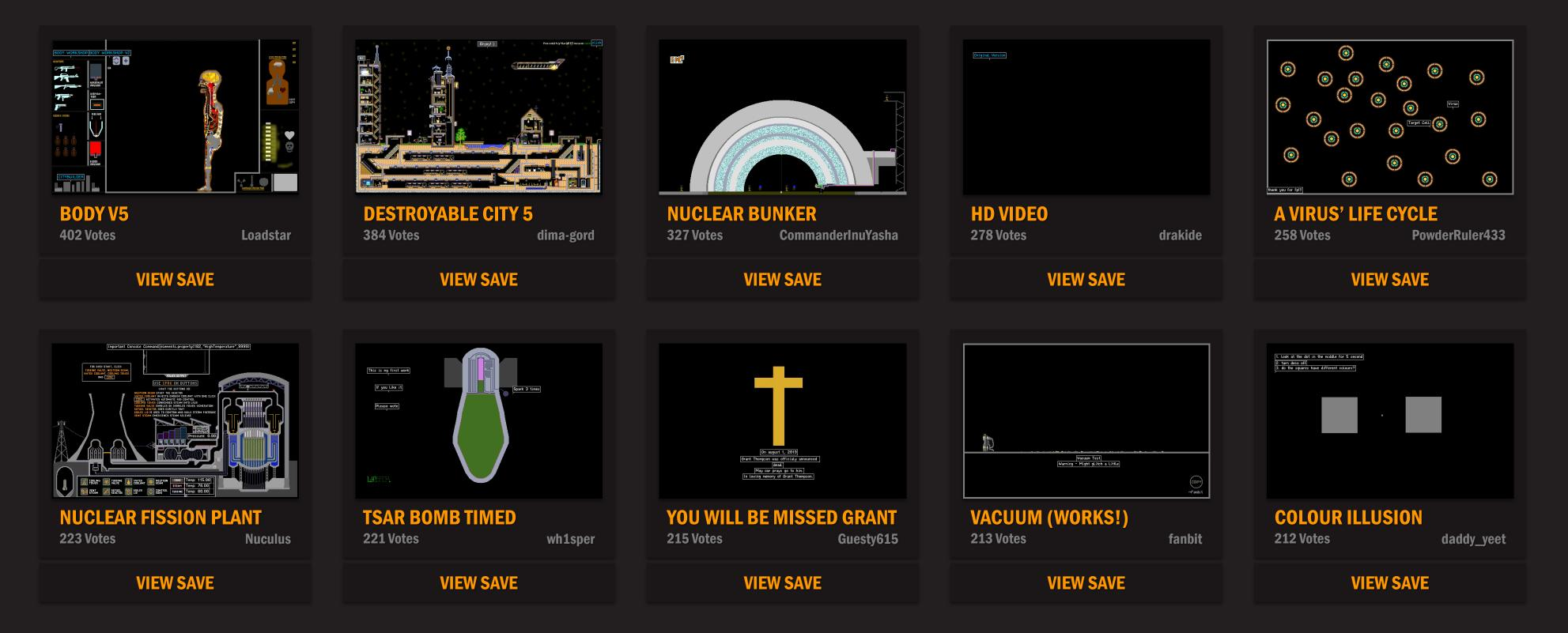
PUBLISHED TO UNPUBLISHED SAVES



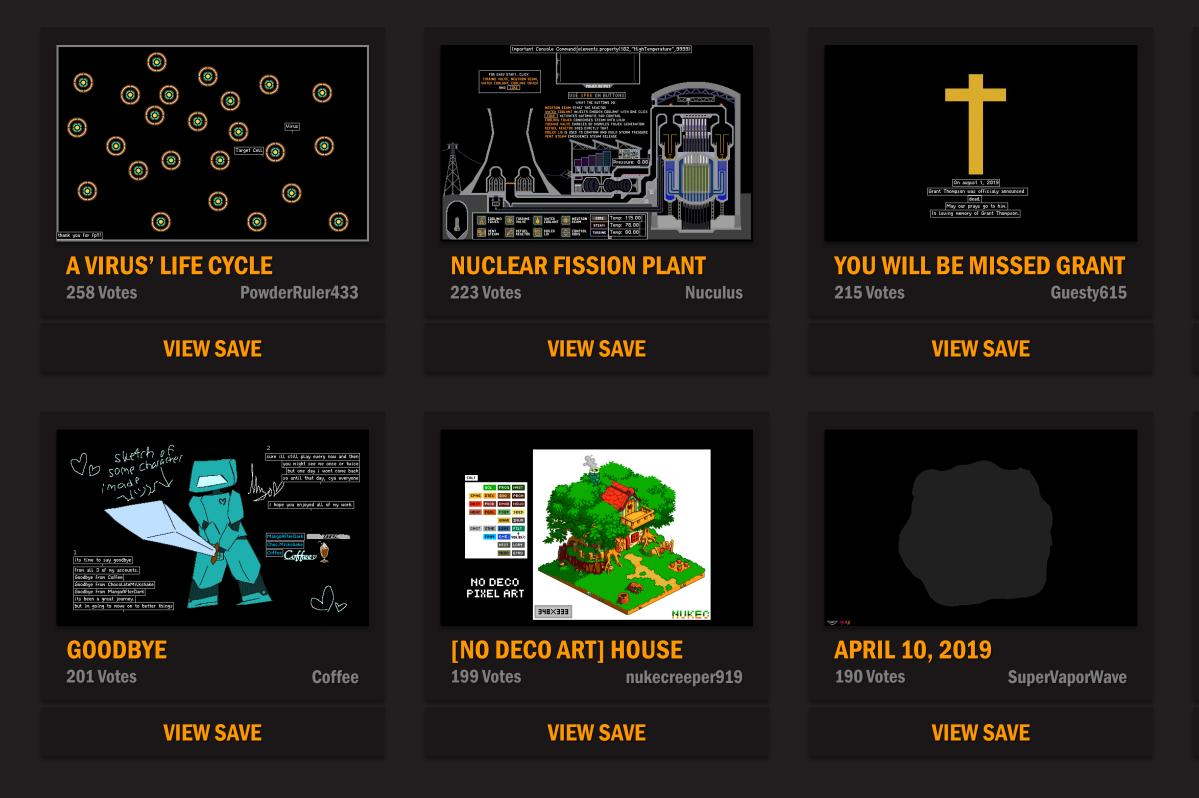
UPVOTES TO DOWNVOTES

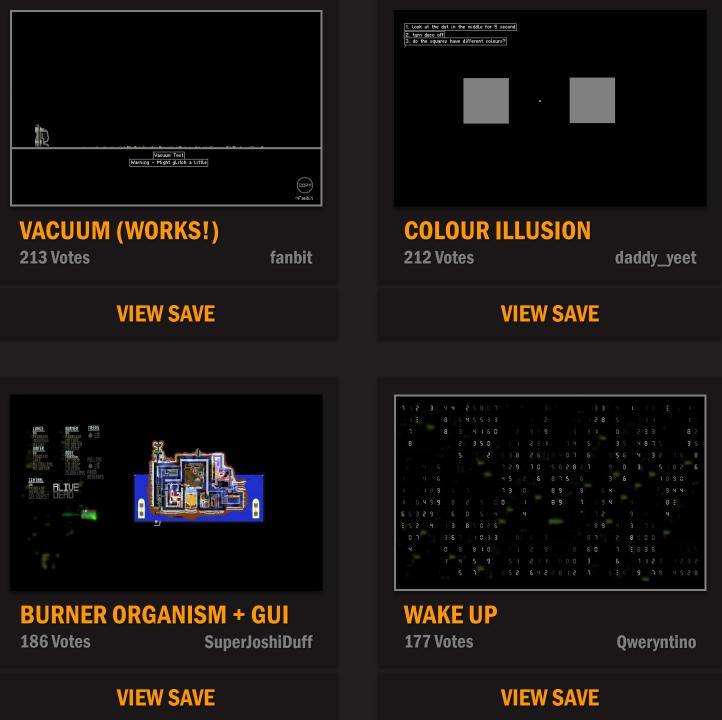


SAVES THAT RECEIVED THE MOST UPVOTES IN 2019



MOST UPVOTED SAVES THAT WERE CREATED IN 2019





USERS WITH THE MOST UPVOTES IN 2019



Rudstar Kerman

rudstar **3,014** Votes

VIEW PROFILE



Foxenterteinment 2,265 Votes

VIEW PROFILE



Wasteland 1,374 Votes

VIEW PROFILE



Angeleyes18 1,062 Votes

VIEW PROFILE



Pipick 1,048 Votes


VIEW PROFILE



UltraCheesyPies 860 Votes

VIEW PROFILE





zqasd 1,320 Votes

VIEW PROFILE



Vampireax 1,217 Votes

VIEW PROFILE

RCAProduction 860 Votes

VIEW PROFILE



Zaratan 844 Votes

VIEW PROFILE

POWDER TOY FORUM



714

Forum threads were created

Making the averages per day

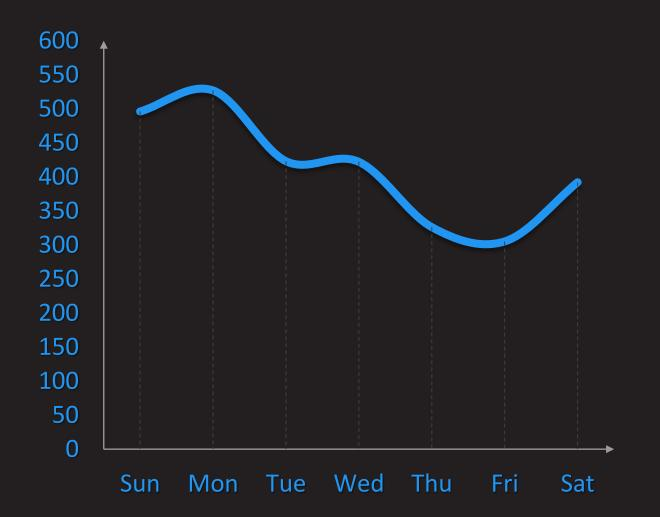


Forum threads per day

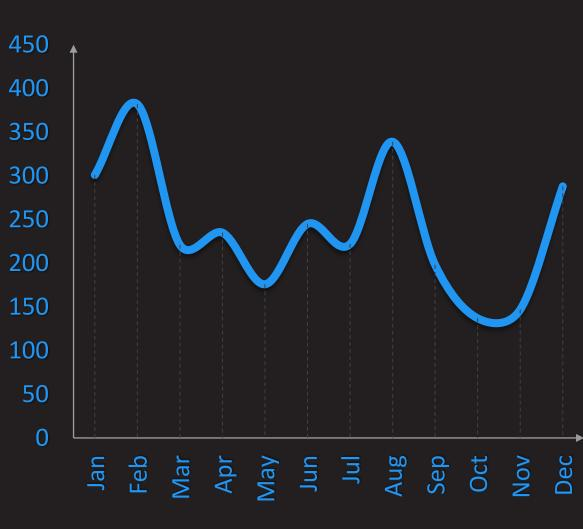




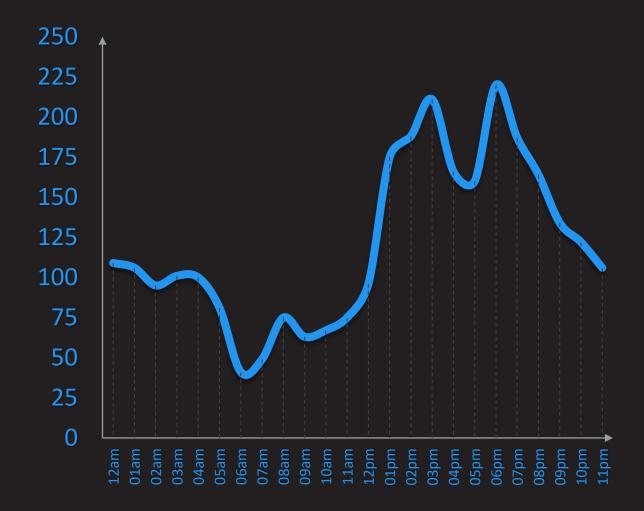
NUMBER OF POSTS ON A WEEKLY BASIS



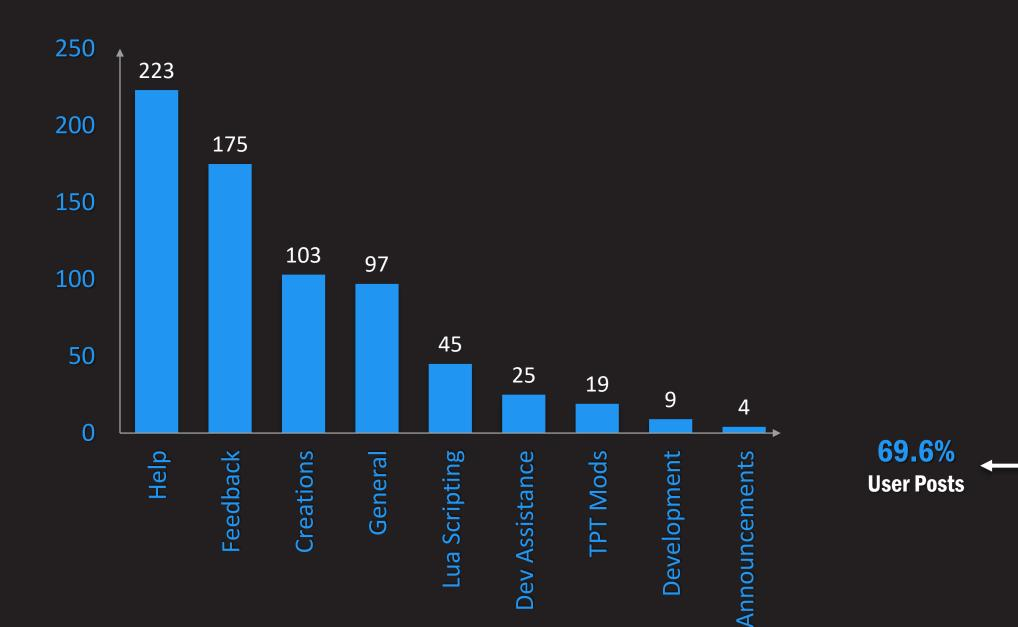
NUMBER OF POSTS ON A MONTHLY BASIS



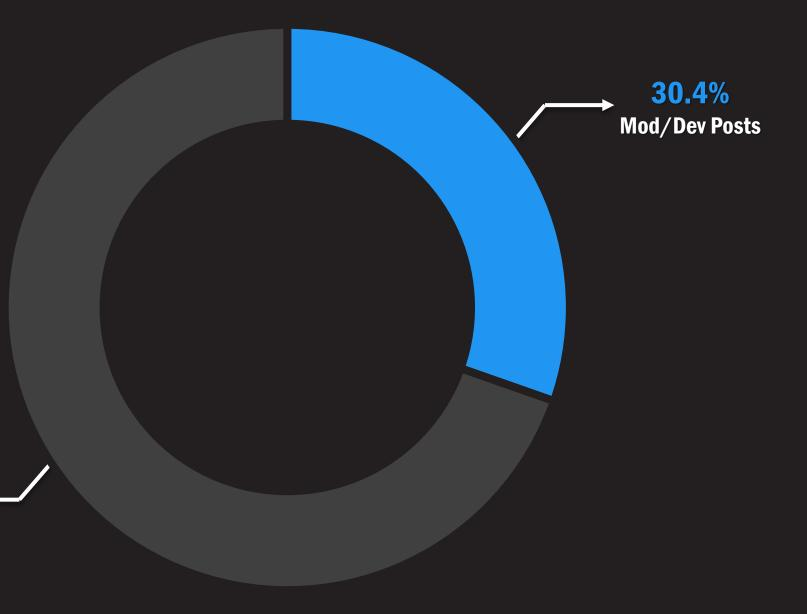
NUMBER OF POSTS ON AN HOURLY BASIS IN UTC+0

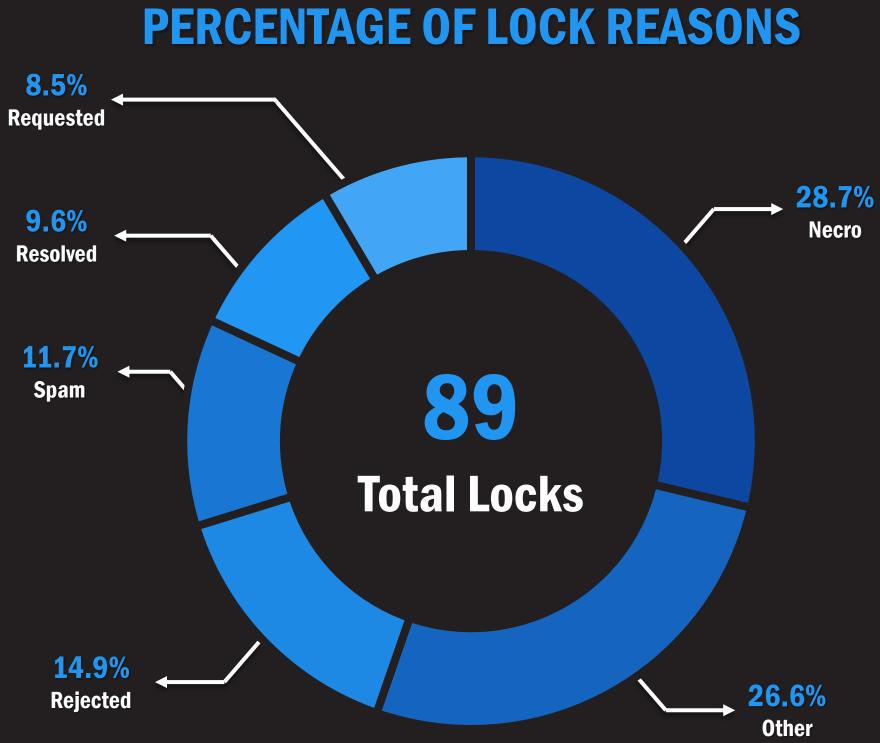


THREADS POSTED IN EACH CATEGORY



PERCENTAGE OF MOD/DEV POSTS





Some locks were due to multiple reasons. "Rejected" is usually for suggestion threads. "Resolved" is when the problem discussed in the thread has been solved. "Requested" is when the author of the thread requests a thread lock.

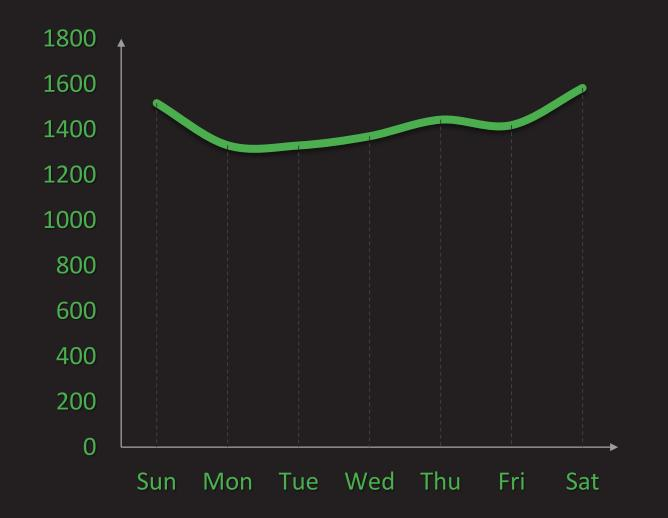
POWDER TOY REGISTRATIONS



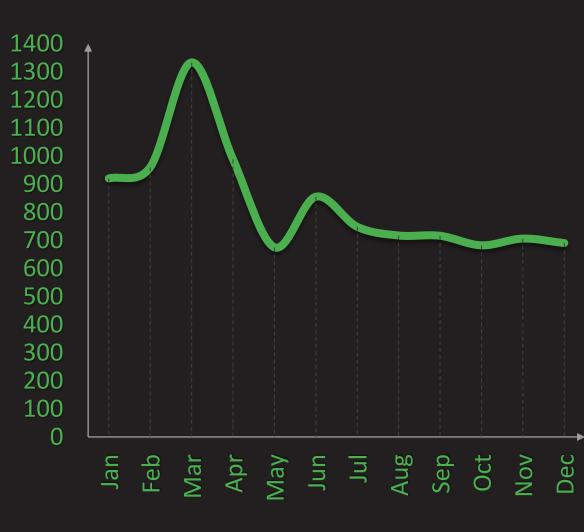
Rate limits occur when a user fails to login with their username and password multiple times. Rate limits prevent users from being able to login for a short period of time (cooldown) for security reasons. Username rate limits (locking username from further login attempts) occur first before IP rate limits (locking IP from further login attempts), thus there are more username rate limits than IP rate limits. Cooldown time gradually increases upon further incorrect attempts.



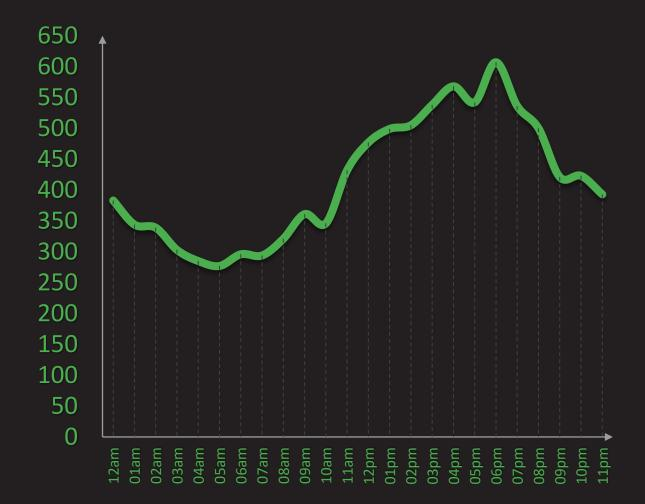
NUMBER OF REGISTRATIONS ON A WEEKLY BASIS



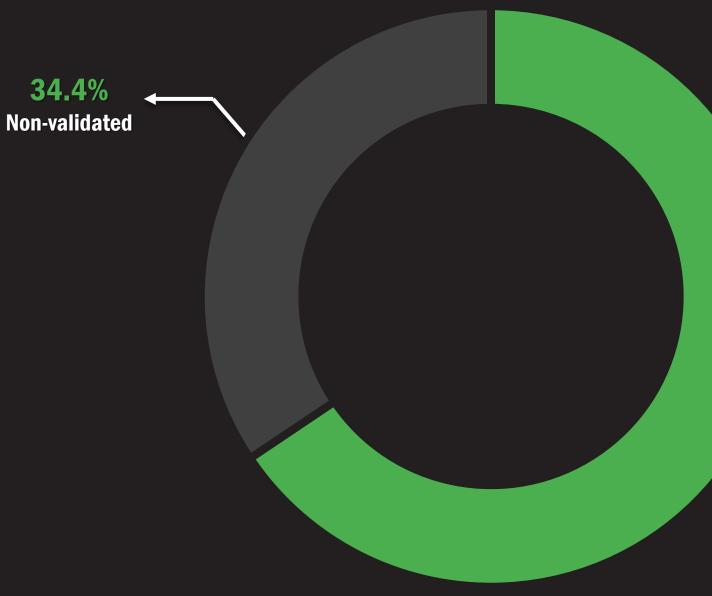
NUMBER OF REGISTRATIONS ON A MONTHLY BASIS



NUMBER OF REGISTRATIONS ON AN HOURLY BASIS IN UTC+0



PERCENTAGE OF VALIDATED TO NON-VALIDATED REGISTRATIONS

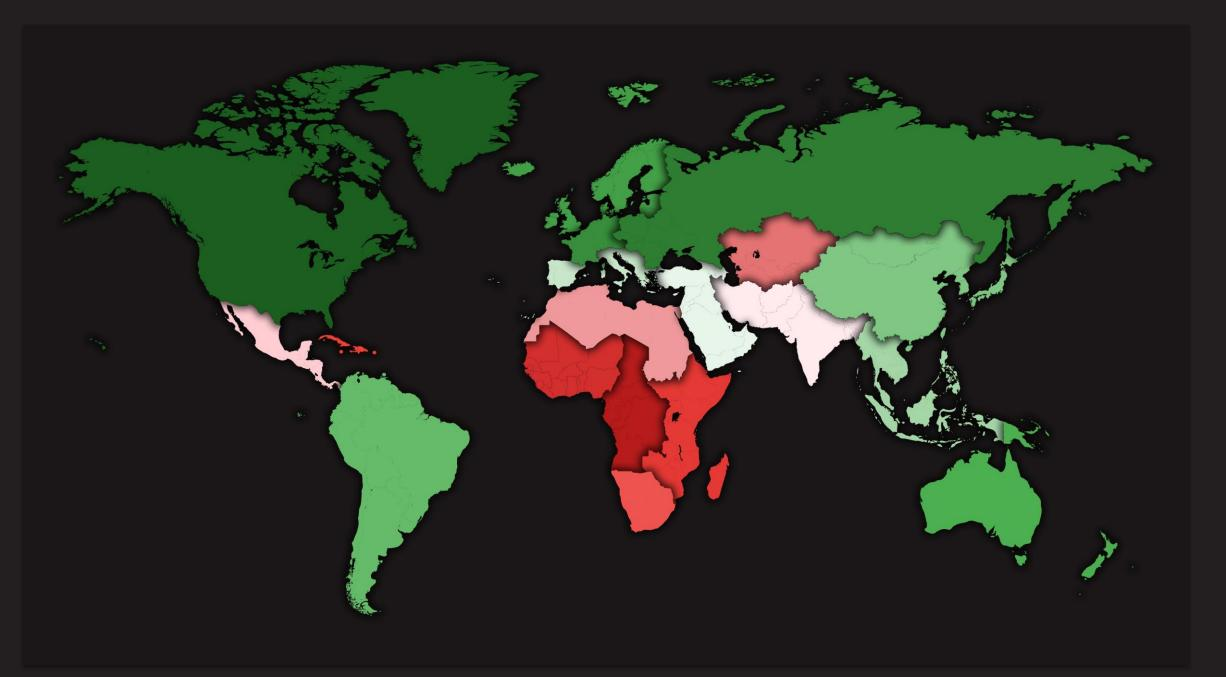


Non-validated registrations are registrations in which the user does not validate the email address associated with their account by checking their email address for a verification email and following the steps to validate.



DISTRIBUTION OF REGISTRATIONS

REGION	PERCENTAGE
Northern America	33.43%
Eastern Europe	16.92%
Western Europe	12.43%
Northern Europe	7.58%
Oceania	6.71%
South America	4.66%
Eastern Asia	4.56%
South-eastern Asia	3.90%
Southern Europe	3.02%
Western Asia	2.53%
Southern Asia	1.63%
Central America	0.67%
Northern Africa	0.59%
Central Asia	0.55%
Southern Africa	0.44%
The Caribbean	0.19%
Eastern Africa	0.09%
Western Africa	0.06%
Middle Africa	0.04%
	Northern AmericaEastern EuropeWestern EuropeNorthern EuropeOceaniaSouth AmericaEastern AsiaSouth-eastern AsiaSouthern EuropeWestern AsiaSouthern AsiaSouthern AsiaSouthern AsiaSouthern AsiaSouthern AsiaSouthern AsiaSouthern AsiaSouthern AfricaNorthern AfricaSouthern AfricaSouthern AfricaWestern AfricaWestern AfricaSouthern AfricaSouthern AfricaKarn AfricaSouthern Africa



A colour-coded map of UN world regions and the percentage of TPT registrations from each of them, ordered from dark green (highest) to dark red (lowest), going through bright green and red in the middle Created with mapchart.net[®]

POWDER TOY MODERATION





Reports were submitted



Bans were issued

Saves were stolen

Making the averages per day



Reports submitted per day

1.18

Bans issued per day



Saves stolen per day



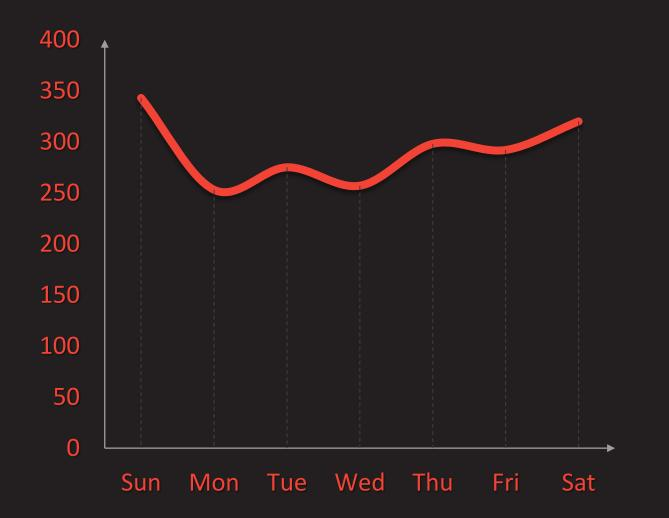
1,240 **Multi-account** votes were made



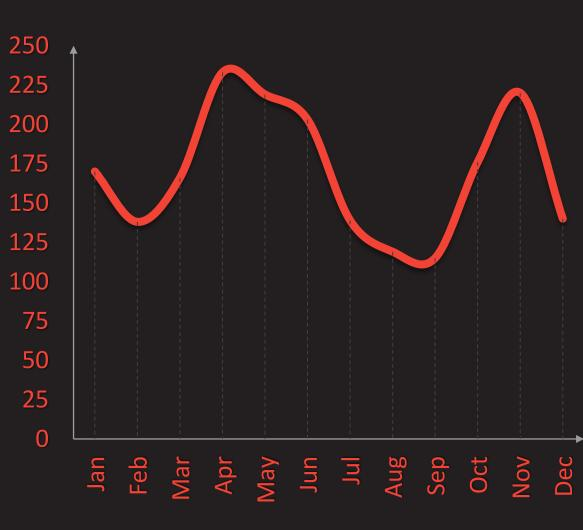


Multi-account votes made per day

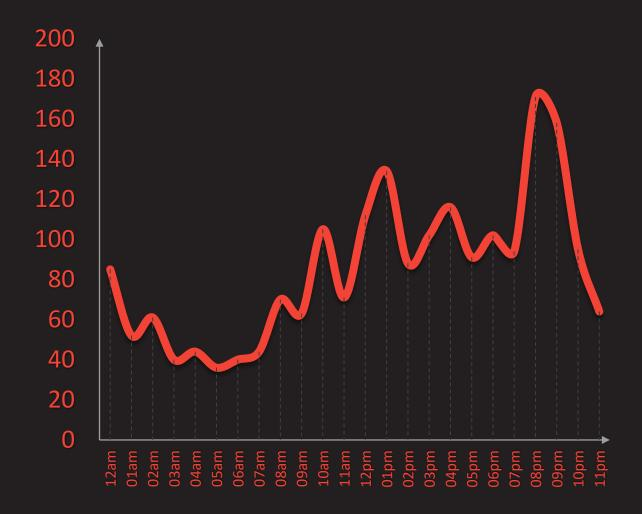
NUMBER OF REPORTS ON A WEEKLY BASIS



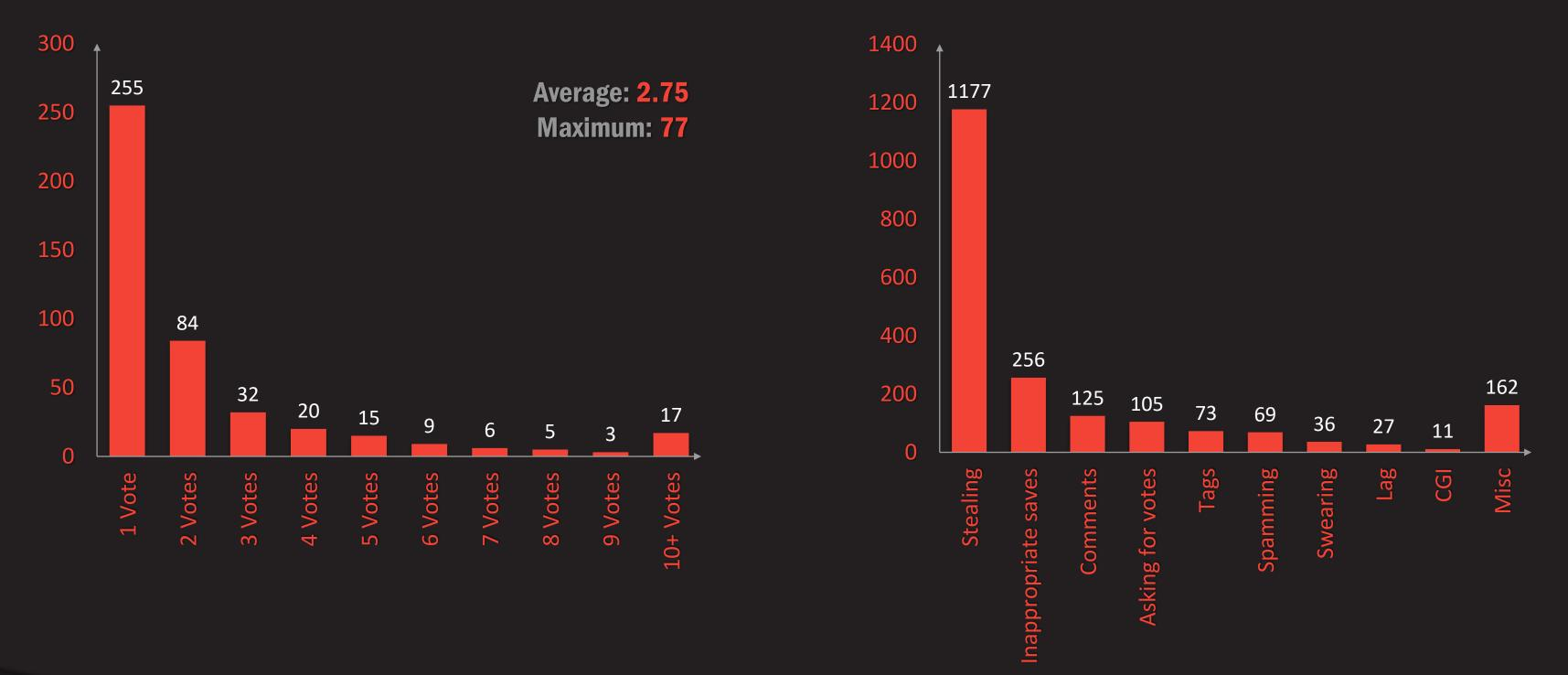
NUMBER OF REPORTS ON A MONTHLY BASIS



NUMBER OF REGISTRATIONS ON AN HOURLY BASIS IN UTC+0



MULTI-ACCOUNT VOTES PER USER

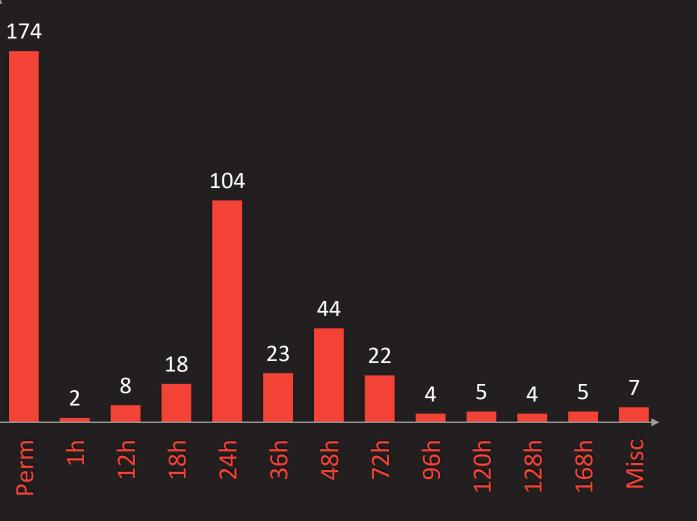


MOST COMMON REPORT REASONS

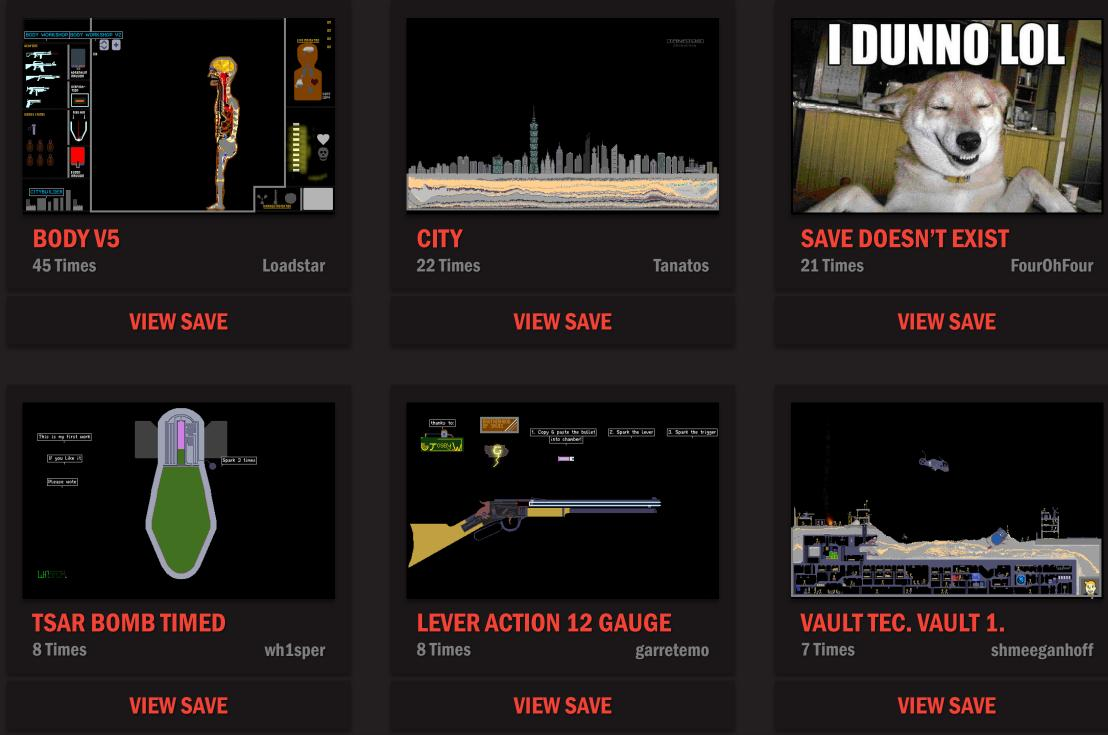
MOST COMMON BAN REASONS

80 73 200 70 67 180 58 160 60 140 50 120 40 35 100 31 28 30 80 25 22 22 20 19 18 17 16 60 20 13 40 12 9 10 20 0 0 Tags Stealing Trolling Misc Auto bans Mass-voting Spamming Multi-account voting Inappropriate save Comments False reporting Ban evasion Spambot Save clearing Inappropriate profile Mass registration Harassment

MOST COMMON BAN DURATIONS



MOST STOLEN SAVES ACCORDING TO 2019 REPORTS





DESTROYABLE CITY 5 18 Times dima-gord

VIEW SAVE



POWDER TOY DEVELOPMENT





Snapshots released in 2019

Updates and betas released in 2019

5



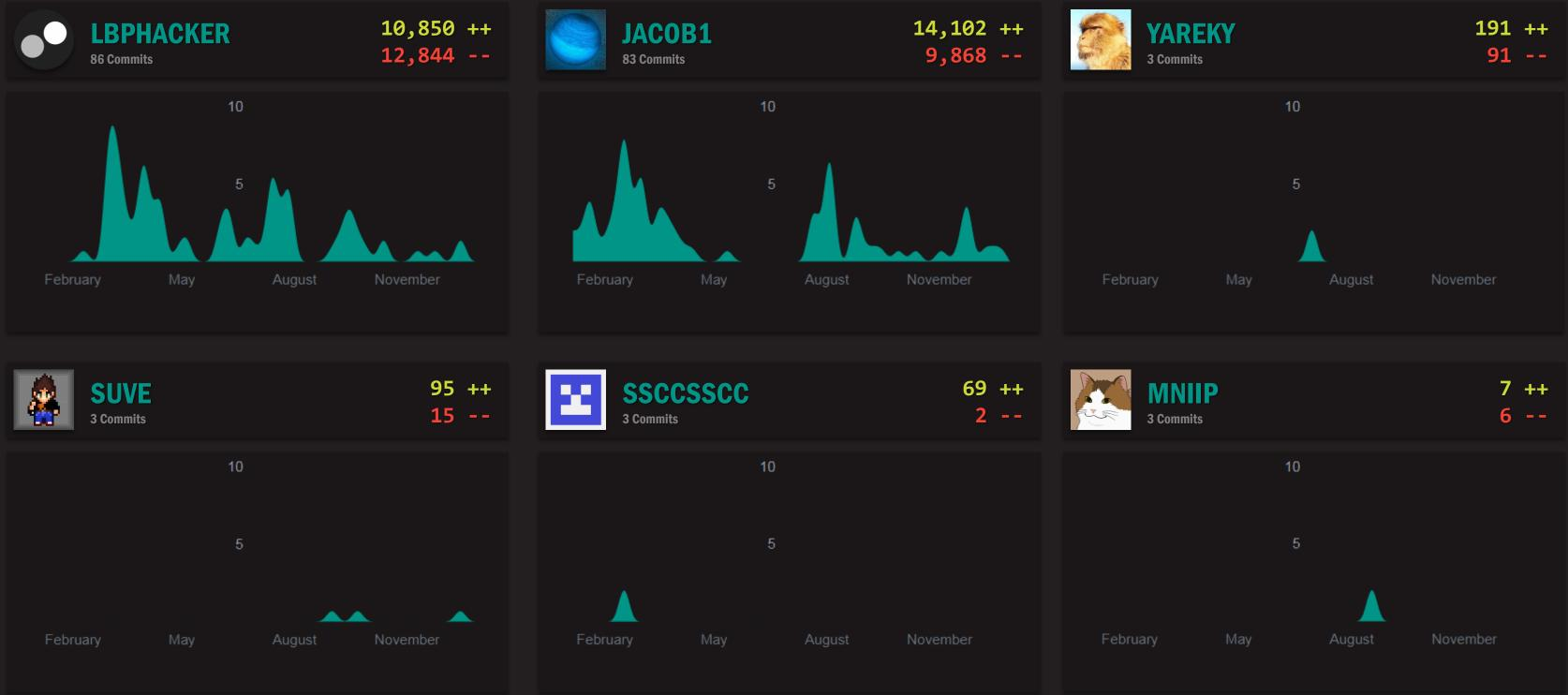




GitHub commits made



TOP GITHUB CONTRIBUTORS

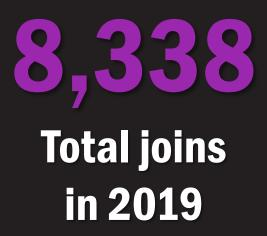


9	++
2	

MININ 3 Commits	0				7 ++ 6
		10			
		5			
February	May		August	Novembe	

POWDER TOY MC SERVER





367 Unique user joins in 2019





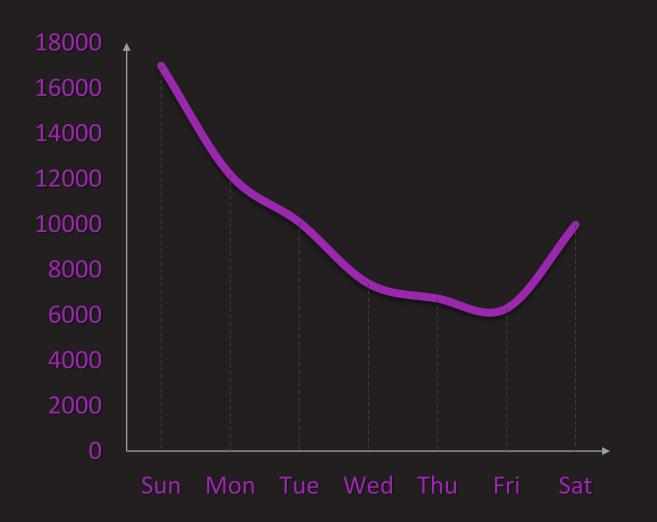
1,429

Total kicks Were made

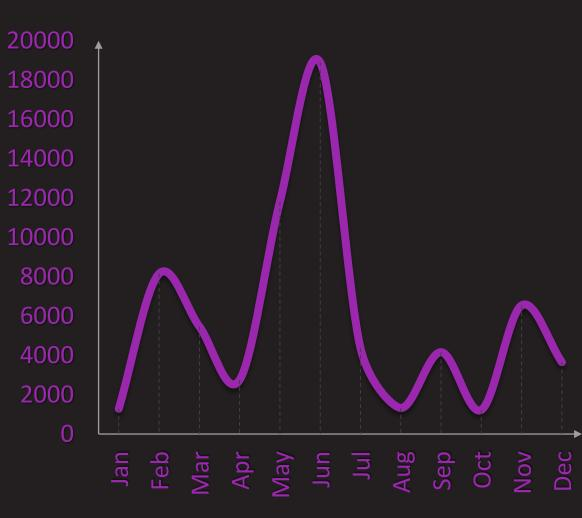
15GB

World size reached by the end of 2019

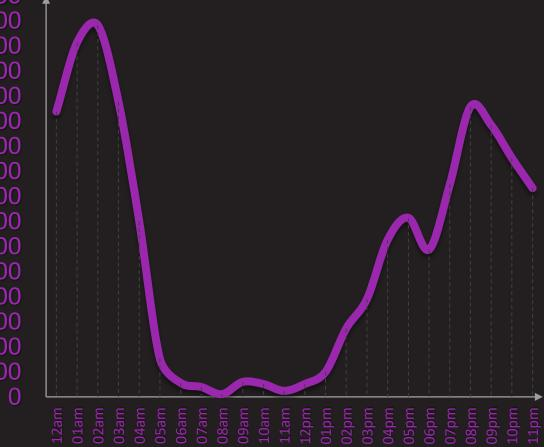
NUMBER OF CHAT MESSAGES ON A WEEKLY BASIS



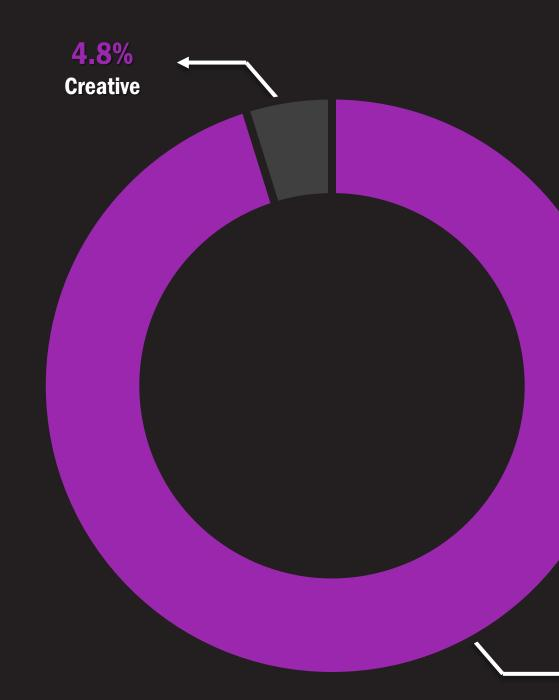
NUMBER OF CHAT MESSAGES ON A MONTHLY BASIS



NUMBER OF CHAT MESSAGES ON AN HOURLY BASIS IN UTC+0



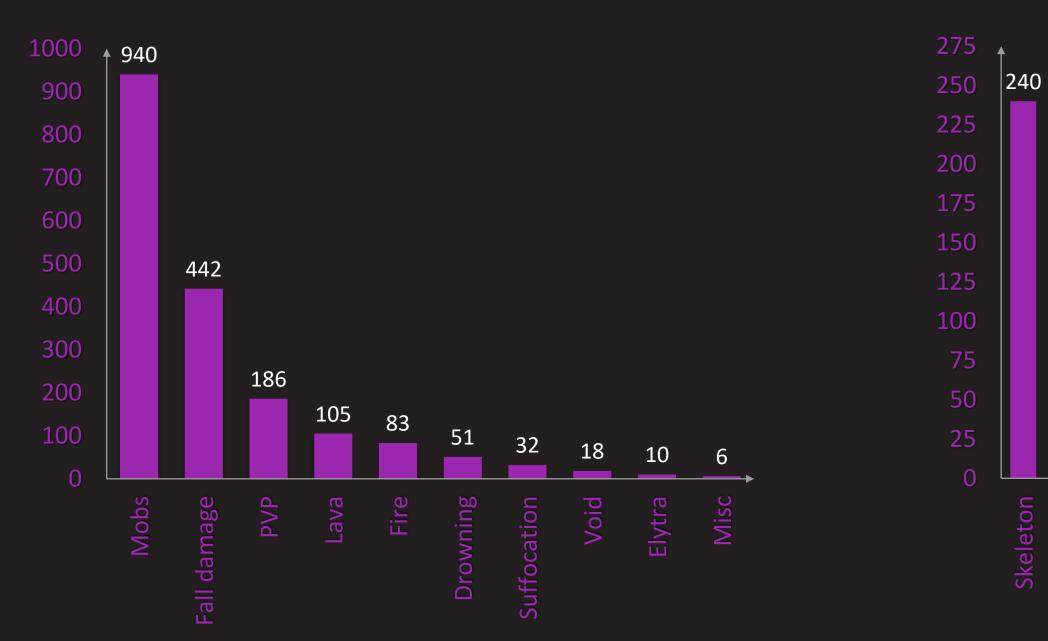
PERCENTAGE OF SURVIVAL TO CREATIVE SERVER JOINS



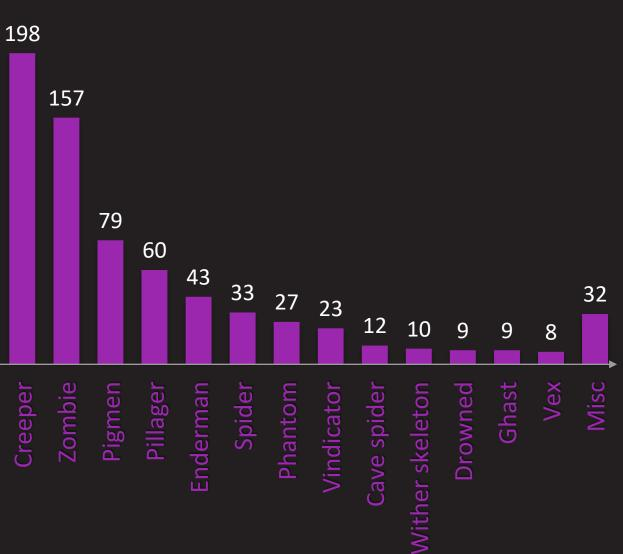


MOST COMMON DEATH REASONS

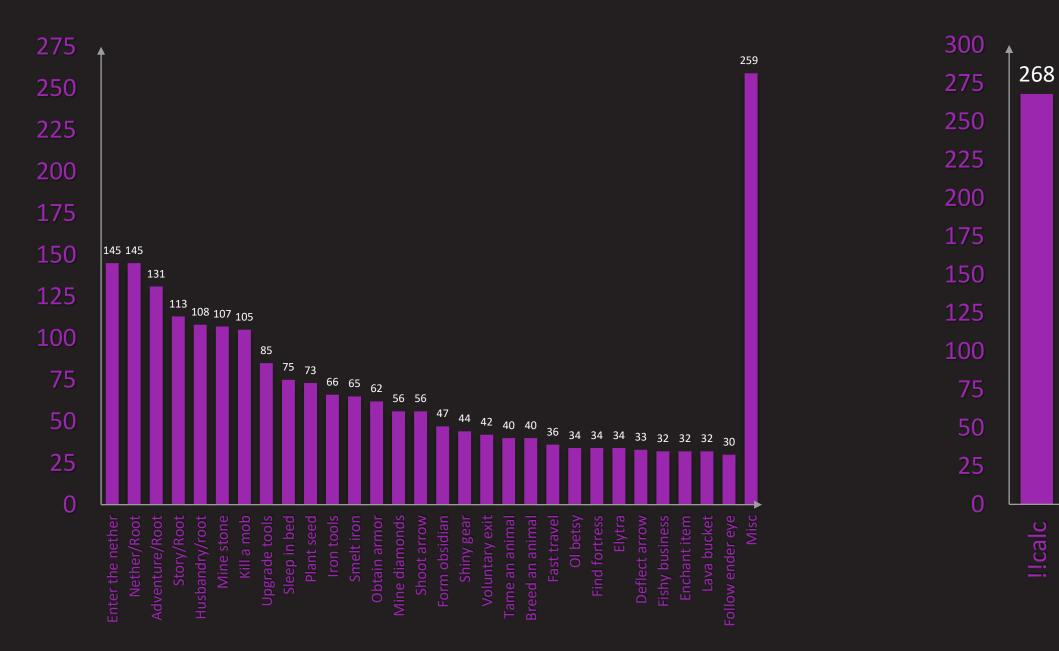




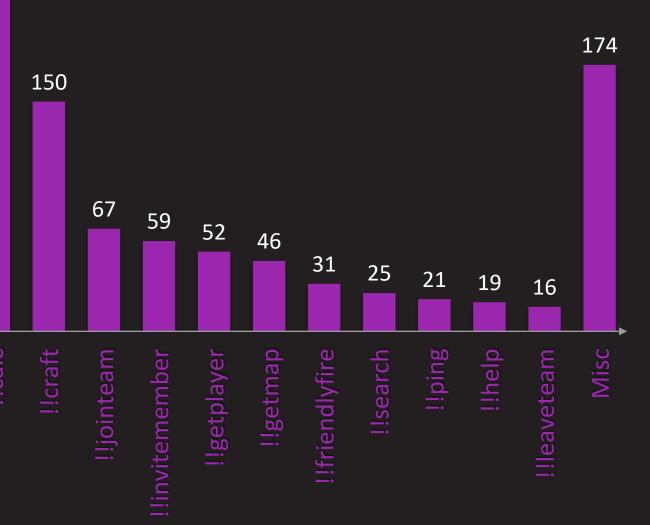
MOST COMMON DEATHS BY MOBS



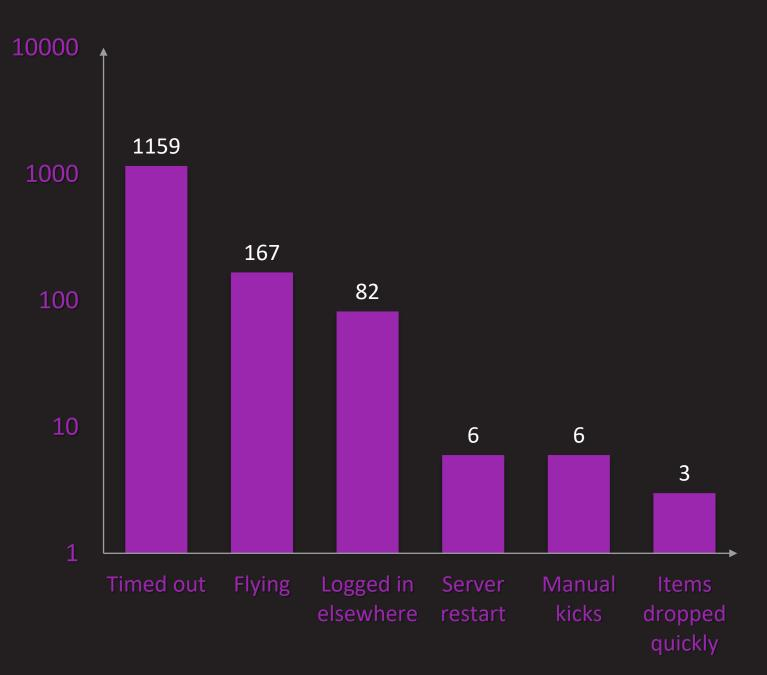
MOST COMMON ADVANCEMENTS



MOST COMMON COMMANDS



BREAKDOWN OF KICK REASONS



PLAYERS EXPERIENCING THE MOST LAG



Kicks due to "flying" are automatic kicks set as safeguards against hacking, but no hacking actually occurred. Players who were kicked for flying were experiencing lag, but the server perceived their actions as flying, thus kicking them automatically. "Players experiencing the most lag" was measured by counting the number of automatic kicks each player received due to timing out or flying.

	#6 moonheart08 Kicked 20 times
ster	#7 Xchofica Kicked 17 times
ts	#8 zu4 Kicked 16 times
lade	#9 TerrariandTrain Kicked 15 times
ed2017	#9 The_Admiral Kicked 15 times

DEATHS THAT OCCURRED ONCE



agentant78 Died being stuck in **berry Bushes**



FCC Was blown up by **TNT**



MrBus1ness Was killed by **Silverfish**

MrBus1ness Died attempting to Sleep in the Nether



SonicSawblade Was killed by The Wither



SonicSawblade Was killed by the spit of Llamas



TopJimmyCooks

Was killed by Zombie Thorns Armor



#1 RazerSix Died **131 times**



#2 Benpenhxle Died **87 times**

#3 MrBus1ness Died 86 times



#4 Lesio36
Died 77 times



#5 GW_GamingDied 67 times



#6 the404 Died **59 times**



#7 Epicfletch Died 52 times

PLAYERS WHO DIED THE MOST



#7 livinglegend56 Died 52 times



#7 Obama_care Died **52 times**



#8 agentant78 Died **46 times**



#9 pyelias Died 43 times



#10 greyson747 Died **41 times**



#11 butterskate

Died 40 times



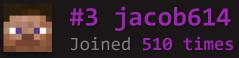
#12 FCC Died **39 times**

PLAYERS WHO JOINED THE MOST





#2 FCC Joined **723 times**



#4 Bossatronn Joined 335 times 2.0



#5 MrBus1ness Joined 333 times



#6 KevinExists Joined **304 times**



#7 the404 Joined **273 times**



#8 BlackList06 Joined 240 times



#9 SonicSawblade Joined **261 times**



#10 zu4 Joined **245 times**



#11 Epicfletch Joined **242 times**



#12 Xchofica Joined **179 times**



#13 KonLizard Joined 173 times



#14 Sg_Voltage Joined 129 times



Joined 122 times